

## Huddlebox®

# Original

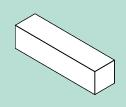
### **Specifications**

+44 (0)20 3904 6688

london@work-agile.com

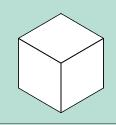
work-agile.com

### **Standard modules**



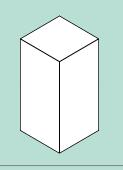
#### MODULE 1

Width: 900mm Depth: 225mm Height: 225mm



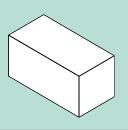
MODULE 2

Width: 450mm Depth: 450mm Height: 450mm



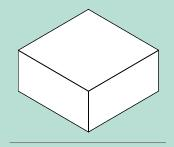
#### MODULE 4

Width: 450mm Depth: 450mm Height: 900mm

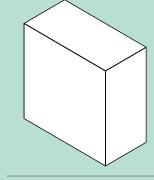


MODULE 5 Width: 900mm

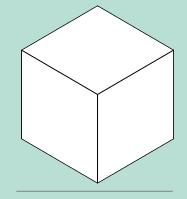
Depth: 450mm Height: 450mm



MODULE 6 Width: 900mm Depth: 900mm Height: 450mm




MODULE 7 Width: 900mm Depth: 450mm Height: 900mm



#### MODULE 8

Width: 900mm Depth: 900mm Height: 900mm



1350 BACK/SIDE PANEL

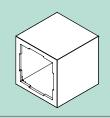
SmallLargeWidth: 450mm900mmHeight: 1350mm1350mm

#### 1800 BACK/SIDE PANEL

Small La Width: 450mm 90 Height: 1800mm 18

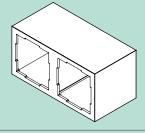
**Large** 900mm 1800mm

### Cubby modules



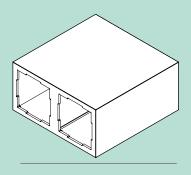
#### MODULE 2 CUBBY

Width: 450mm Depth: 450mm Height: 450mm



#### MODULE 5 CUBBY

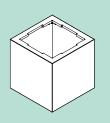
Width: 900mm Depth: 450mm Height: 450mm



#### MODULE 6 CUBBY

Width: 900mm Depth: 450mm Height: 900mm

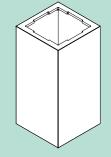
### Planter modules



#### MODULE 2 PLANTER

Supplied with plastic liner - suitable for real or artificial plants

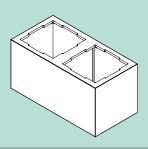
Width: 450mm Depth: 450mm Height: 450mm



#### MODULE 4 PLANTER

Supplied with plastic liner - suitable for real or artificial plants

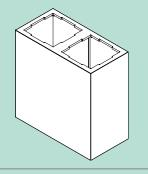
Width: 450mm Depth: 450mm Height: 900mm



#### MODULE 5 PLANTER

Supplied with plastic liner - suitable for real or artificial plants

Width: 900mm Depth: 450mm Height: 450mm

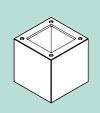


#### MODULE 7 PLANTER

Supplied with plastic liner - suitable for real or artificial plants

> Width: 900mm Depth: 450mm Height: 900mm

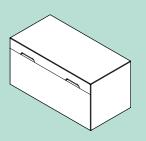
### **Store Modules**



#### MODULE 2 BASIC STORE

Seatpad (included) acts as lid

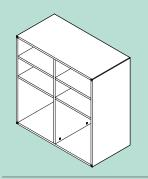
Width: 450mm Depth: 450mm Height: 450mm



#### MODULE 5 PRO STORE

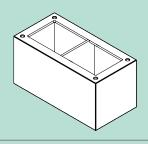
Hydraulically assisted lid for easy access

> Width: 900mm Depth: 450mm Height: 450mm



#### MODULE 7 STORE

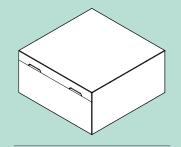
Width: 900mm Depth: 450mm Height: 900mm



#### MODULE 5 BASIC STORE

Seatpad (included) acts as lid

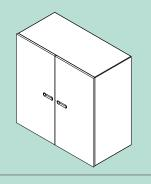
Width: 900mm Depth: 450mm Height: 450mm



#### MODULE 6 PRO STORE

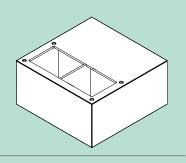
Hydraulically assisted lid for easy acess

Width: 900mm Depth: 900mm Height: 450mm



#### MODULE 7 STORE WITH DOORS

Width: 900mm Depth: 450mm Height: 900mm



#### MODULE 6 BASIC STORE

Seatpad (included) acts as lid

Width: 900mm Depth: 900mm Height: 450mm

### Seat Options

Seats available for softer seating and to add a splash of colour to your scheme



SINGLE SEAT PAD

Width: 400mm Depth: 400mm Height: 50mm



DOUBLE SEAT PAD Width: 400mm Depth: 400mm Height: 50mm



SINGLE SEAT

Width: 400mm Depth: 488mm Height: 490mm




#### SINGLE SEAT SQUARE

Width: 400mm Depth: 488mm Height: 490mm



DOUBLE SEAT

Width: 850mm Depth: 488mm Height: 490mm



#### DOUBLE SEAT SQUARE

Width: 850mm Depth: 488mm Height: 490mm

### **Optional Extras**



#### HUDDLEBOX SQUARE TABLE

The perfect place to set a laptop, notepad, or even a cup of tea



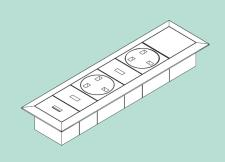
#### HUDDLEBOX ROUND TABLE

The perfect place to set a laptop, notepad, or even a cup of tea



#### PLANTER LINER (FOR REAL OR ARTIFICIAL PLANTS)

Biophilic designs bring nature indoors, promoting calmness



#### **POWER MODULE**

Stay powered up with an integrated power module.



LOCKABLE CASTORS

Castors available for easy moving and to protect flooring



ANTI-MICROBIAL SURFACE

Anti-microbial lacquer for extra safety and hygiene

## Finishing touches

#### Veneer Options

Veneer finishes are a more economical option to achieve a natural wood finish similar to ply.





BIRCH VENEER Standard

OAK VENEER

#### **Ply Options**

Our ply finishes enhance office wellness through a fresh, organic look and feel



**PLYWOOD** Standard

#### **Fibreboard Options**

Coloured through fibreboard allows for consistent colouring across joints, and greatly reduces the visibility of any natural wear that occurs over the product's lifetime

MIDNIGHT	URBAN	SAHARA	OCEAN	CHILLI
Band 1	Band 1	Band 2	Band 2	Band 2

#### Laminate Options

Laminate is a durable, easy to clean option for adding colour to the top or all sides of your modules

BIRCH	BLACK	HAMILTON OAK	LIGHT OAK	STONE GREY	
Band 1	Band 1	Band 1	Band 1	Band 1	
COASTAL OAK	CONCRETE	DARK CONCRETE	ELEGANCE ENGRAIN OAK	NORDIC WOOD	SAND GRANGE OAK
Band 2	Band 2	Band 2	Band 2	Band 2	Band 2
				_	
ALBY BLUE	CAPPUCCINO	CEREMIC RED	DARK EMERALD	)	

#### Forbo Linoleum Options


A satin matt surface with a warm, fine texture, that looks and feels truely distinctive. Antistatic properties help prevent adhesion of dust and dirt.



## Seat Pad fabric options

Camira	Auga	Inloom	
Advantage Era Gravity Manhattan Phoenix Rivet	Juno Libra Linetta	Alba Bondai Erika One	
Camira	Auga	Inloom	
Aspect Honeycomb Main Line Flax Main Line Plus Oceanic Xtreme X2	Aura UV Cashmir Nova Oregon Hyde	Jeans Jet King Flex Milano Riva Roccia	
Camira	Auga	Inloom	
24/7 Flax Blazer Halcyon Hemp Silk Synergy	Cord Finezza Pearl Verd Eco	Alba Bondai Erika One	
Camira		Kvadrat	
Synergy Quilt Channel Synergy Quilt Chevron Synergy Quilt Hourglass		Canvas Divina 3 Fiord	

For the complete range of fabrics, please email: london@work-agile.com or call us on 020 3904 6688, and we can advise a price.



#### **UK Head Office**

Pineapple House, Westmead, Aylesford, Maidstone, ME206XJ

**France** 13 rue Louis Aragon, ZI La Vignasse, 07800 La Voulte sur Rhône

#### London Showroom

41 Pear Tree Street, Clerkenwell, London, ECIV 3AG

**Leeds Showroom** Vitality House, Milford Place, Leeds, LS4 2BQ

#### USA

7015 19 Mile Road Sterling Heights, MI 48314

**Germany** Auf der Landeskrone 2, 57234 Wilnsdorf

+44 (0)20 3904 6688

london@work-agile.com

work-agile.com