




Making spaces agile

Workagile design and manufacture flexible furniture solutions that enable companies to adapt and flex as business needs change. We believe that a truly agile workspace will always provide choice, and Workagile furniture designs will do exactly that to any workspace.

With a focus on modular and creative designs that are inherently sustainable through the option to re-configure and re-use, either within the existing area or in a completely new workspace, Workagile solutions will truly save you time, money and effort!

Today's hybrid focused workspaces show a growing need for adaptability, and Workagile furniture solutions support this shift, encouraging productivity through enabling better collaboration, communication and creativity.

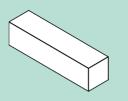
Agile working is all about creating a space that provides choice



Whether designing for 20, 200 or 2,000 staff, Huddlebox® Original can be scaled to suit with just eight simple new modules, plus optional back and side panels, to choose from.

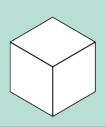
The construction of these new modules makes them unique and even better than before with a simplified fitting system enabling increased flexibility and choice.

Standard modules



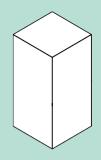
MODULE 1

Width: 225mm Depth: 225mm Height: 900mm



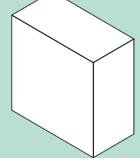
MODULE 2

Width: 450mm Depth: 450mm Height: 450mm



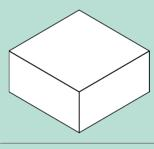
MODULE 4

Width: 450mm Depth: 450mm Height: 900mm



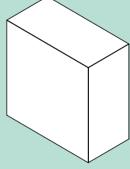
MODULE 5

Width: 900mm Depth: 450mm Height: 450mm



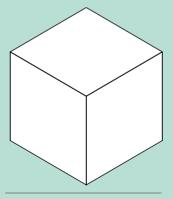
MODULE 6

Width: 900mm Depth: 900mm Height: 450mm



MODULE 7

Width: 900mm Depth: 450mm Height: 900mm



MODULE 8

Width: 900mm Depth: 900mm Height: 900mm



1350 BACK/SIDE PANEL

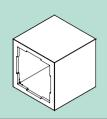
Small Large Width: 450mm 900mm Height: 1350mm 1350mm



1800 BACK/SIDE PANEL

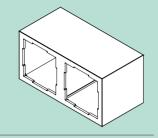
Small Large Width: 450mm 900mm Height: 1800mm 1800mm

Cubby modules



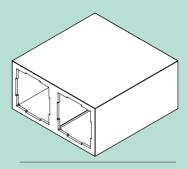
MODULE 2 CUBBY

Width: 450mm Depth: 450mm Height: 450mm



MODULE 5 CUBBY

Width: 900mm Depth: 450mm Height: 450mm

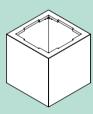


MODULE 6 CUBBY

Width: 900mm Depth: 450mm Height: 900mm

Planter modules

Supplied with plastic liner - suitable for real or artificial plants



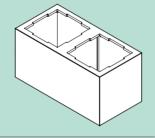
MODULE 2 PLANTER

Width: 450mm Depth: 450mm Height: 450mm



MODULE 4 PLANTER

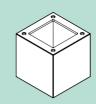
Width: 450mm Depth: 450mm Height: 900mm



MODULE 5 PLANTER

Width: 900mm Depth: 450mm Height: 450mm

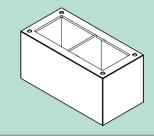
Store Modules



MODULE 2 BASIC STORE

Seatpad acts as lid

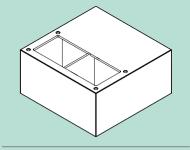
Width: 450mm Depth: 450mm Height: 450mm



MODULE 5 BASIC STORE

Seatpad acts as lid

Width: 900mm Depth: 450mm Height: 450mm



MODULE 6 BASIC STORE

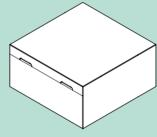
Width: 900mm Depth: 900mm Height: 450mm



MODULE 5 PRO STORE

Hydraulically assisted lid for easy access

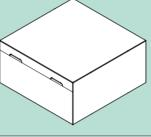
> Width: 900mm Depth: 450mm Height: 450mm



MODULE 6 PRO STORE

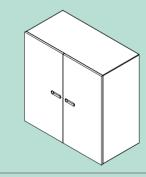
Hydraulically assisted lid for easy acess

> Width: 900mm Depth: 900mm Height: 450mm



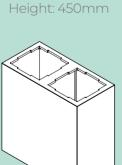
Width: 900mm Depth: 450mm Height: 900mm

MODULE 7 STORE



MODULE 7 STORE WITH DOORS

Width: 900mm Depth: 450mm Height: 900mm



MODULE 7 PLANTER


Width: 900mm Depth: 450mm Height: 900mm

It's all in the detail

Look closely and you'll see the attention to detail that goes into all our products







Finishing touches

Veneer Options

Veneer finishes are a more economical option to achieve a natural wood finish similar to ply.



BIRCH VENEER

Standard



OAK VENEER

Ply Options

Our ply finishes enhance office wellness through a fresh, organic look and feel



PLYWOOD Standard

Fibreboard Options

Coloured through fibreboard allows for consistent colouring across joints, and greatly reduces the visibility of any natural wear that occurs over the product's lifetime



MIDNIGHT



URBAN



SAHARA Band 2



OCEAN Band 2



CHILLI Band 2

Laminate Options

Laminate is a durable, easy to clean option for adding colour to the top or all sides of your modules



BIRCH



BLACK



HAMILTON OAK Band 1



LIGHT OAK







COASTAL OAK

Band 2

ALBY BLUE

Band 3



Band 2

CAPPUCCINO

Band 3



DARK CONCRETE

Band 2





NORDIC WOOD



SAND **GRANGE OAK**



Band 2



Band 3



DARK EMERALD

Band 3

Forbo Linoleum Options

A satin matt surface with a warm, fine texture, that looks and feels truely distinctive. Antistatic properties help prevent adhesion of dust and dirt.



AQUAVERT

PEBBLE



ASH



BURGUNDY



OLIVE



ORANGE



PEARL



PISTACHIO



POWDER



SALSA





Spoilt for choice

Seats available for softer seating and to add a splash of colour to your scheme



SINGLE SEAT PAD

400x400x50mm



DOUBLE SEAT PAD

850x400x50mm



SINGLE SEAT

400x488x490mm



SINGLE SEAT SQUARE

400x488x490mm



DOUBLE SEAT

850x488x490mm



DOUBLE SEAT SQUARE

850x488x490mm



HUDDLEBOX SQUARE TABLE

The perfect place to set a laptop, notepad, or even a cup of tea



PLANTER LINER (FOR REAL OR ARTIFICIAL PLANTS)

Biophilic designs bring nature indoors, promoting calmness



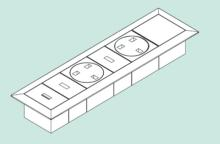
LOCKABLE CASTORS

Castors available for easy moving and to protect flooring



HUDDLEBOX ROUND TABLE

The perfect place to set a laptop, notepad, or even a cup of tea



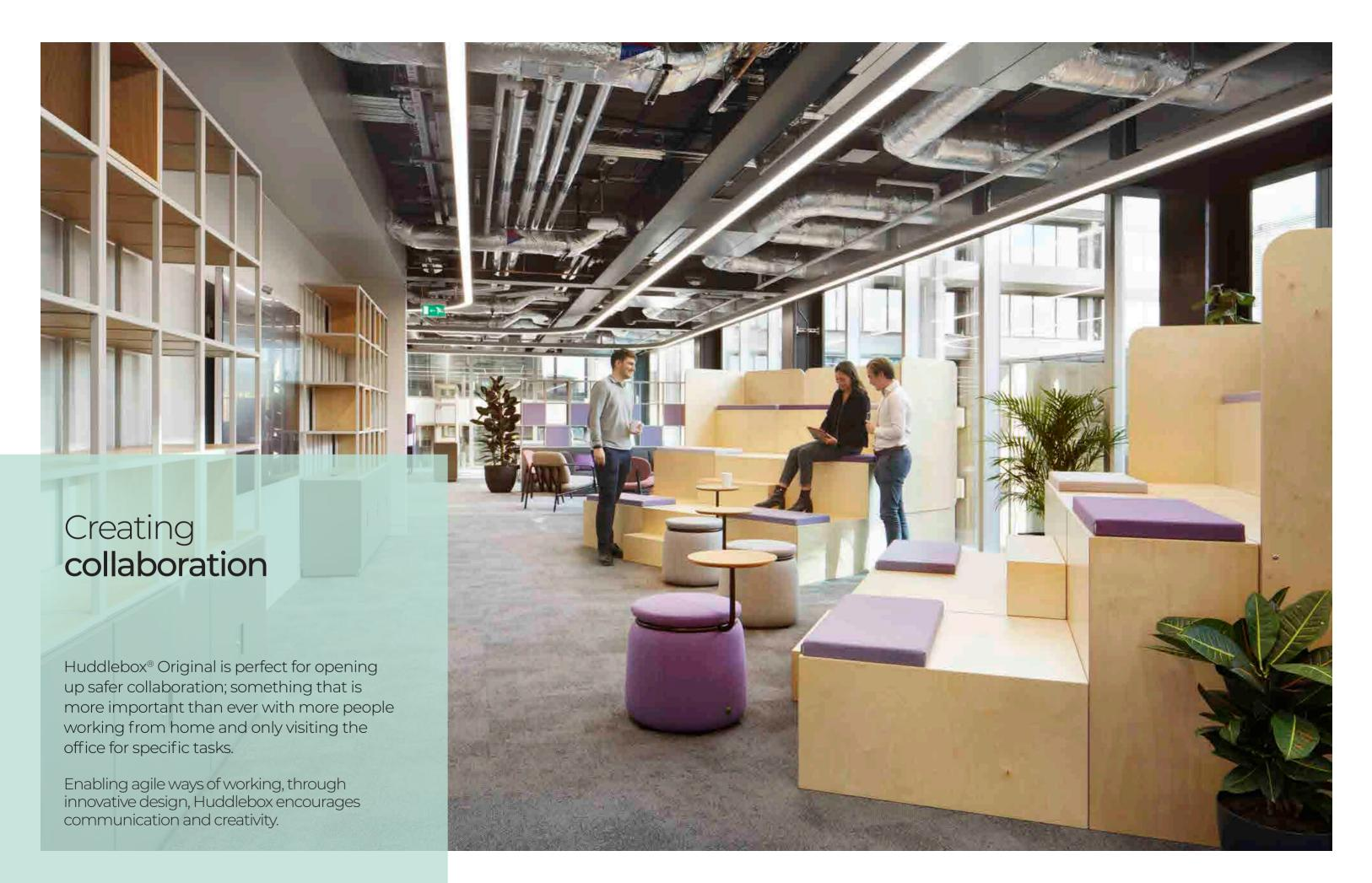
POWER MODULE

Stay powered up with an integrated power module.



ANTI-MICROBIAL SURFACE

Anti-microbial lacquer for extra safety and hygiene




Be inspired

With thousands of unique configurations, combinations are limitless and truly bespoke to your needs.

Companies change, grow, adapt and, of course, move. The best designs include future proofing calling for a more modular and reconfigurable solution.


Seemingly endless configurations that can be conjured up which is testament to a truly agile solution.




















As nature intended

We only use timber from sustainable sources, certified by the Forestry Stewardship Council (FSC®) and Programme for the Endorsement of Forest Certification (PEFC).

Our environmental management is evidenced by our ISO 14001 accreditation, as well as our partnerships with the FISP and the World Land Trust...

We even plant a tree for every order we receive to offset our footprint!



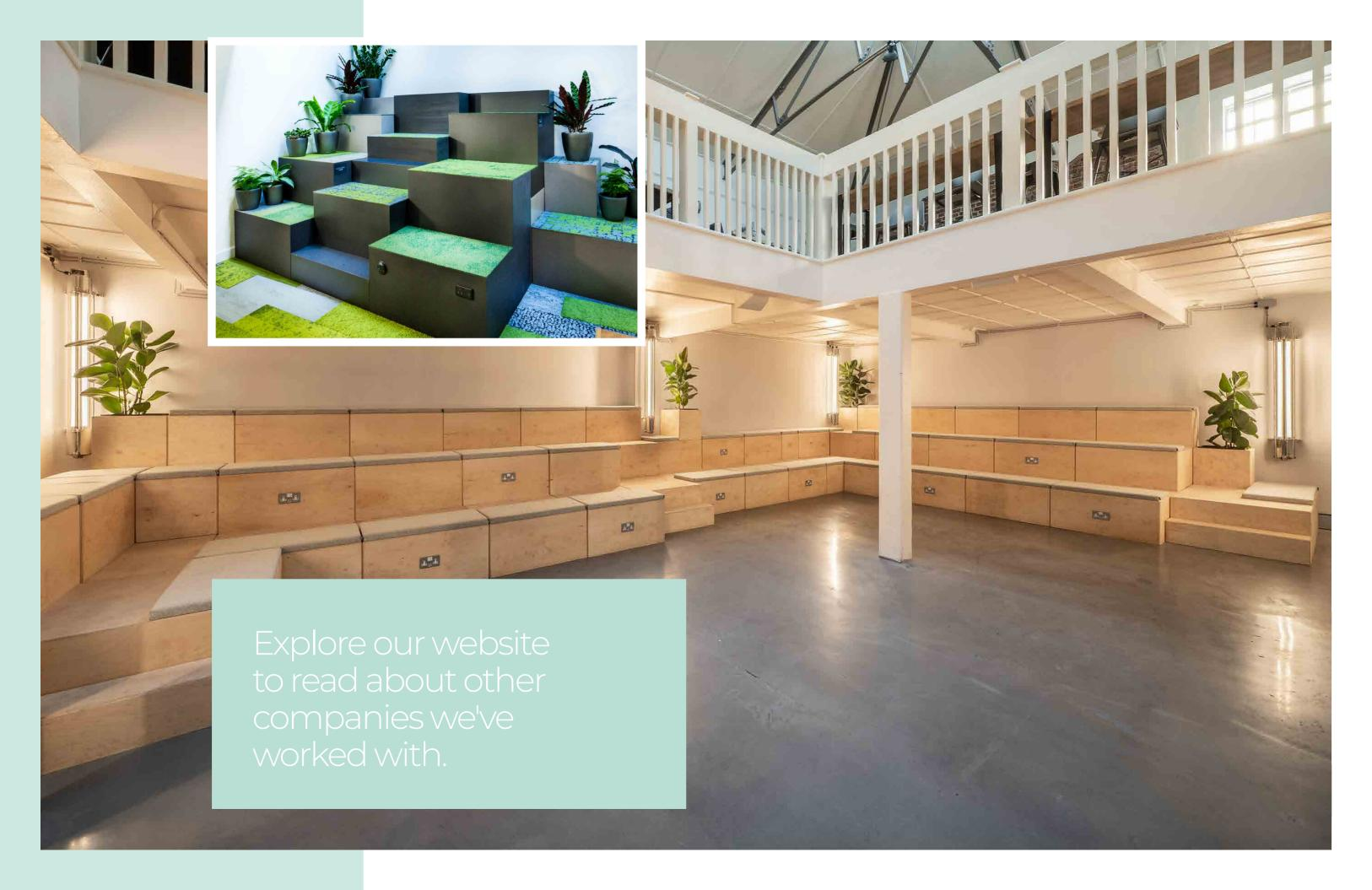



Helping HSBC work agile

Workagile worked extensively with Axis Architecture and Insightful Environments to help bring the vision of HSBC, the world's local bank, to life. The brief outlined the importance of using the environment to create a vibrant and collaborative space. Huddlebox® Original was utilised in such a way to create a cultural shift from a static to a flexible working environment within a contemporary, professional environment.

We remained on hand to advise throughout the process, providing samples, trials and designs to help ensure the furniture would suit the vision HSBC wanted for their new office.

Huddlebox is different to other modular type seating available at the moment.





UK Head Office

Pineapple House, Westmead, Aylesford, Maidstone, ME206XJ

France

13 rue Louis Aragon, ZI La Vignasse, 07800 La Voulte sur Rhône

London Showroom

41 Pear Tree Street, Clerkenwell, London, ECIV 3AG

Leeds Showroom

Vitality House, Milford Place, Leeds, LS4 2BQ

USA

7015 19 Mile Road Sterling Heights, MI 48314

Germany

Auf der Landeskrone 2, 57234 Wilnsdorf