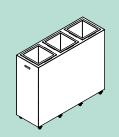




Specifications

Modules



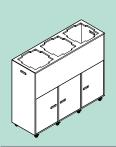
3 BOX PLANTER 1125MM

Width: 1350mm Depth: 450mm Height: 1125mm



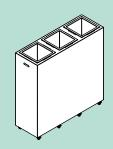
3 BOX PLANTER WITH STORAGE 1125MM

Width: 1350mm
Depth: 450mm



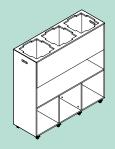
3 BOX PLANTER WITH STORAGE AND DOORS 1125MM

Width: 1350mm Depth: 450mm Height: 1125mm



3 BOX PLANTER 1350MM

Width: 1350mm Depth: 450mm Height: 1350mm



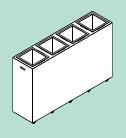
3 BOX PLANTER WITH STORAGE 1350MM

Width: 1350mm Depth: 450mm Height: 1350mm



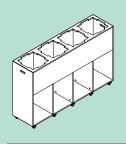
3 BOX PLANTER WITH STORAGE AND DOORS 1350MM

Width: 1350mm Depth: 450mm Height: 1350mm



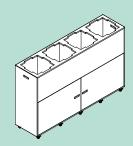
4 BOX PLANTER 1125MM

Width: 1800mm Depth: 450mm Height: 1125mm



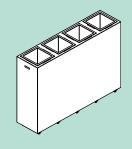
4 BOX PLANTER WITH STORAGE 1125MM

Width: 1800mm
Depth: 450mm



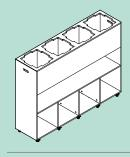
4 BOX PLANTER WITH STORAGE AND DOORS 1125MM

Width: 1800mm Depth: 450mm Height: 1125mm



4 BOX PLANTER 1350MM

Width: 1800mm Depth: 450mm Height: 1350mm



4 BOX PLANTER WITH STORAGE 1350MM

Width: 1800mm Depth: 450mm Height: 1350mm



4 BOX PLANTER WITH STORAGE AND DOORS 1350MM

Width: 1800mm Depth: 450mm Height: 1350mm

Specification

- CHOOSE FROM VARIOUS HEIGHTS TO SUIT YOUR SPACE
- CHOOSE WITH OR WITHOUT STORAGE
- STORAGE OPTIONS AVAILABLE WITH OR WITHOUT DOORS
- MANY FINISHES AVAILABLE TO MATCH YOUR DESIGN
- SIGNATURE HUDDLEBOX EDGE DETAIL
- AVAILABLE WITH CASTORS AS STANDARD FOR EASY REPOSITIONING
- COMPLETE WITH PLANT LINER BOXES SUITABLE FOR REAL PLANTS

Accessories



ELEPHANT EARS PLANT



ELEPHANT TONGUE PLANT

Finishing touches

MFC Options

MFC is a cost effective construction option, with limited finishes available.









LIGHT GREY

ANTHRACITE

BIRCH

Veneer Options

Veneer finishes are a more economical option to achieve a natural wood finish similar to ply.





BIRCH VENEER

OAK VENEER

Ply Options

Our ply finishes enhance office wellness through a fresh, organic look & feel



PLYWOOD

Fibreboard Options

Coloured through fibreboard allows for consistent colouring across joints, and means surfaces can easily be reconditioned if any accidental damage occurs.



MIDNIGHT

Band 1



URBAN
Band 1



SAHARA Band 2



OCEAN
Band 2



CHILLI Band 2

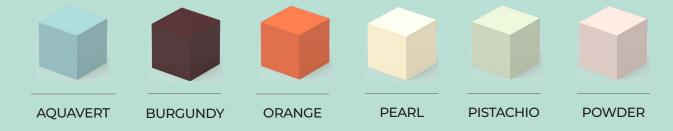
Laminate Options


Laminate is a durable, easy to clean option for adding colour to the top or all sides of your modules



Forbo Linoleum Options

A satin matt surface with a warm, fine texture, that looks and feels truely distinctive. Anti-static properties help prevent adhesion of dust and dirt.





UK Head Office

Pineapple House, Westmead, Aylesford, Maidstone, ME206XJ

France

13 rue Louis Aragon, ZI La Vignasse, 07800 La Voulte sur Rhône

London Showroom

41 Pear Tree Street, Clerkenwell, London, ECIV 3AG

Leeds Showroom

Vitality House, Milford Place, Leeds, LS4 2BQ

USA

2149 Avon Industrial Drive, Rochester Hills, MI 48309

Germany

Auf der Landeskrone 2, 57234 Wilnsdorf